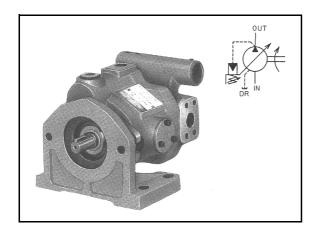
VARIABLE-DISPLACEMENT PISTON PUMP (HPP-VB2V SERIES)



This swash plate type piston pump features low noise, high efficiency and high response.

It provides specifications that assure ease of use, such as discharge rate, pressure adjustment range and pipe connection directions, and ensures excellent durability.

FEATURES

- 1. Low noise
 - In operations at 14 MPa, the noise measured at a point 1 meter from the pump running at 1,200 min⁻¹ is 53 dB (A) at cut-off and 58 dB (A) before cut-off.
- High efficiency (energy saving)
 Volumetric efficiency: 95%, whole efficiency: 90% (at 13.5 MPa and 1,800 min⁻¹)
- 3. High response
- The standard direction of rotation is clockwise, viewed from the shaft end.
- The permissible drain back pressure is 0.03 MPa max.
- The suction pressure must be within -0.02 MPa.
- Before starting the pump, supply hydraulic fluid through the oil filler port so that the pump is filled with the hydraulic fluid (0.3 L).
- When mounting a check valve at the pump outlet side, use a valve with a cracking pressure of 0.005 MPa.
- Always install a 150-mesh filter and strainer in the suction line. Installation of a line filter of 10 to 20 μm is recommended in the return line to the reservoir.
- How the discharge rate is adjusted using the discharge rate adjusting screw is shown in the graphs on page 275.

- The pump can be used for R&O type and abrasion-resistant type hydraulic fluid applications.
- The fluid to be used is hydraulic fluid with a viscosity equivalent to ISO VG32 or VG46. Use the fluid within the appropriate viscosity range of 150 to 20 mm²/sec. When water-glycol fluid is used, specify "G" at the end of model designation. In this case, the maximum speed is 1,800 min⁻¹. Please consult us about the applicable brand of water-glycol fluid.
- Maintain the contamination level of the fluid at NAS class 11 or better.
- The permissible operating ambient temperature range is from 0 to 60°C.

SPECIFICATIONS

 $20 \text{ mm}^2/\text{s}$

Model		Rated Pressure	Displacement	Pressure Adjustment	Speed (min ⁻¹)		
Foot-mount Type	Flange-mount Type	(MPa)	(cm ³ /rev)	Range (MPa)	Rating	Max.	Min.
HPP-VB2V-L8A3(-EE)	HPP-VB2V-F8A3(-EE)	14	* to 8.0	1 to 7	2,500	1,800	500
HPP-VB2V-L8A5(-EE)	HPP-VB2V-F8A5(-EE)			3 to 14			

NOTE 1: Pipe connection method "-EE" indicates the axial port type.

NOTE 2: Symbol "*": The minimum discharge rate must be at least 4 L/min regardless of the speed.

GENERAL PERFORMANCE CHARACTERISTICS

The following shows the performance curve of hydraulic fluid at a viscosity of 20 mm²/sec.

PIPING FLANGE

Specify the flange separately by selecting one from the following table.

Name	Thread Type Piping Flange	Welding Type Piping Flange			
Туре	FHPP-04PT	FHPP-04WE			
Bolt	M8 × 30	M8 × 30			
O-ring	1BG25	1BG25			

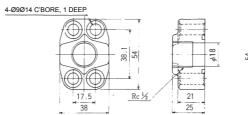
NOTE 1: The flange comes with bolts and an O-ring.

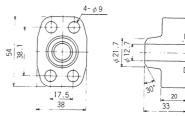
NOTE 2: Bolts of strength category 12.9 according to JIS B1176 are used.

NOTE 3: The applicable standard for the O-ring is JIS B2401.

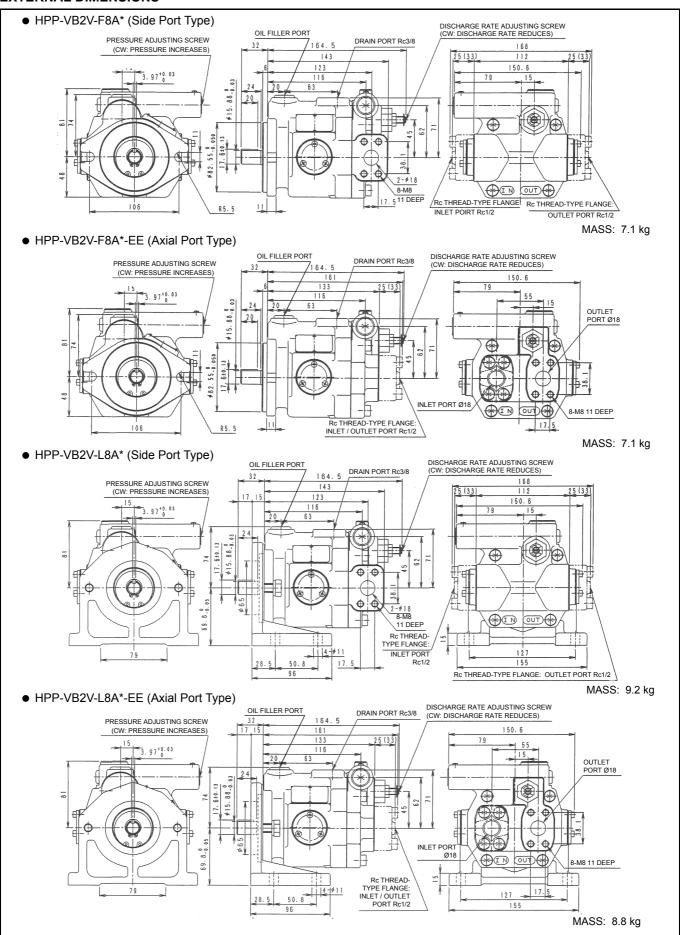
• FHPP-04PT (1/2 thread type)

• FHPP-04WE (1/2 welding type)






EXTERNAL DIMENSIONS



NOTE: Dimensions in parentheses are the dimensions of the welding type flange and those not in parentheses are the dimensions of the Rc thread type flange.

VARIABLE-DISPLACEMENT PISTON PUMP (HPP-VC2V SERIES)



This swash plate type piston pump features low noise, high efficiency and high response.

It provides specifications that assure ease of use, such as discharge rate, pressure adjustment range and pipe connection directions, and ensures excellent durability.

FEATURES

- 1. Low noise
 - In operations at 14 MPa, the noise measured at a point 1 meter from the pump running at 1,200 min⁻¹ is 53 dB (A) at cut-off and 58 dB (A) before cut-off.
- High efficiency (energy saving)
 Volumetric efficiency: 95%, whole efficiency: 90% (at 13.5 MPa and 1,800 min⁻¹)
- 3. High response
- The standard direction of rotation is clockwise, viewed from the shaft end.
- Run the drain pipe such that the drain port is located at the highest position.
- The permissible drain back pressure is 0.03 MPa max.
- The suction pressure must be within -0.02 MPa.
- Before starting the pump, supply hydraulic fluid through the oil filler port so that the pump is filled with the hydraulic fluid (0.5 L).
- When mounting a check valve at the pump outlet side, use a valve with a cracking pressure of 0.005 MPa.
- Always install a 150-mesh filter and strainer in the suction line. Installation of a line filter of 10 to 20 μm is recommended in the return line to the reservoir.
- How the discharge rate is adjusted using the discharge rate adjusting screw is shown in the graphs on page 275.

- The pump can be used for R&O type and abrasion-resistant type hydraulic fluid applications.
- The fluid to be used is hydraulic fluid with a viscosity equivalent to ISO VG32 or VG46. Use the fluid within the appropriate viscosity range of 150 to 20 mm²/sec. When water-glycol fluid is used, specify "G" at the end of model designation. In this case, the maximum speed is 1,800 min⁻¹. Please consult us about the applicable brand of water-glycol fluid.
- Maintain the contamination level of the fluid at NAS class 11 or better.
- $\bullet~$ The permissible operating ambient temperature range is from 0 to $60^{\circ}C.$

SPECIFICATIONS

20 mm²/s

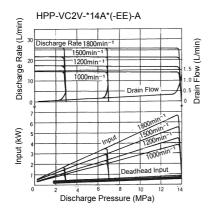
Model		Rated Pressure	Displacement	Pressure Adiustment	Speed (min ⁻¹)		
Foot-mount Type	Flange-mount Type	(MPa)	(cm ³ /rev)	Range (MPa)	Rating	Max.	Min.
HPP-VC2V-L14A3(-EE)-A	HPP-VC2V-F14A3(-EE)-A	14	* to 14.5	1 to 7	3,000	1,800	500
HPP-VC2V-L14A5(-EE)-A	HPP-VC2V-F14A5(-EE)-A			3 to 14			

NOTE 1: Pipe connection method "-EE" indicates the axial port type.

NOTE 2: Symbol "*": The minimum discharge rate must be at least 5 L/min regardless of the speed.

GENERAL PERFORMANCE CHARACTERISTICS

The following shows the performance curve of hydraulic fluid at a viscosity of 20 mm²/sec.



PIPING FLANGE

Specify the flange separately by selecting one from the following table.

Name	Thread Type Piping Flange	Welding Type Piping Flange			
Туре	FHPP-06PT	FHPP-06WE			
Bolt	M10×35	M10×35			
O-ring	1BG30	1BG30			

NOTE 1: The flange comes with bolts and an O-ring.

NOTE 2: Bolts of strength category 12.9 according to JIS B1176 are used.

NOTE 3: The applicable standard for the O-ring is JIS B2401.

• FHPP-06PT (3/4 thread type)

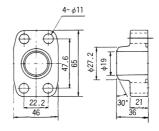
4- φ11 Ø17.5 C'BORE, 1 DEEP

Re 34

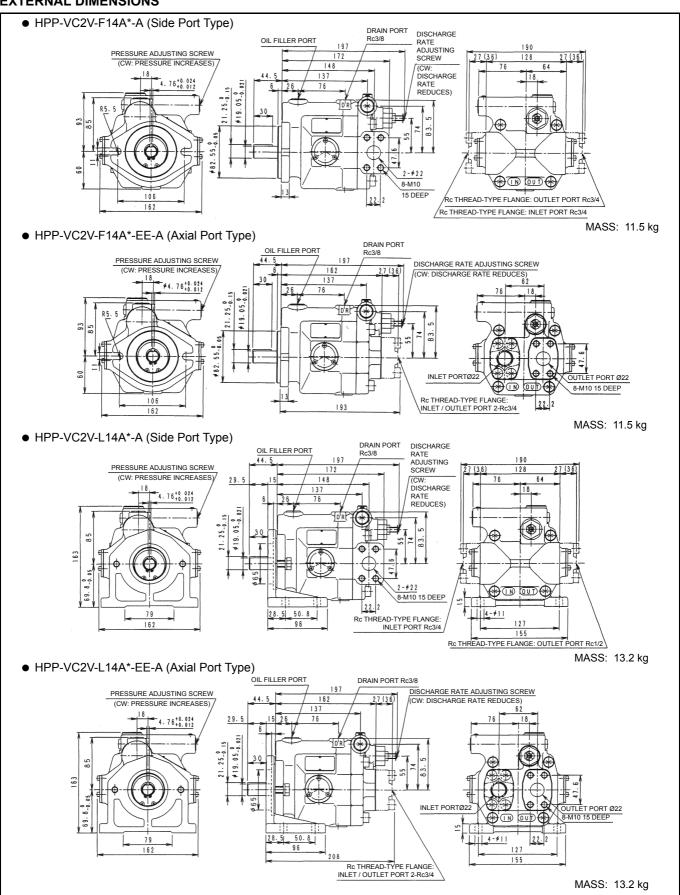
Re 34

Re 22. 22

22. 22 • FHPP-06WE (3/4 welding type)



EXTERNAL DIMENSIONS



NOTE: Dimensions in parentheses are the dimensions of the welding type flange and those not in parentheses are the dimensions of the Rc thread type flange.